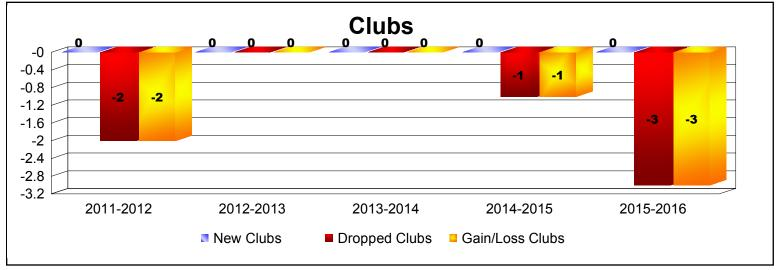
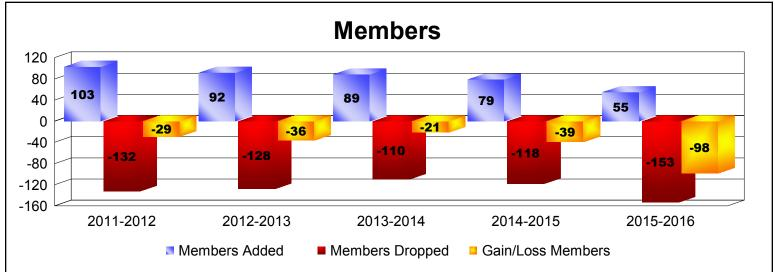
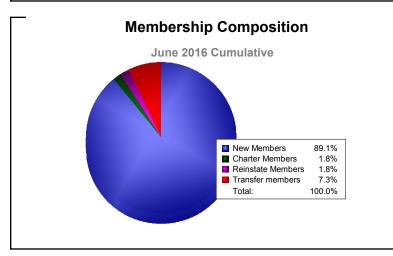
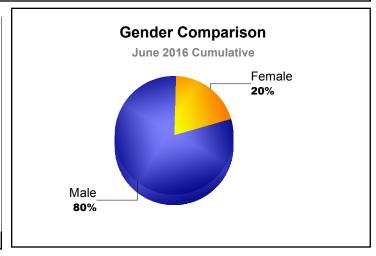
District 9 NC As of June 2016 Cumulative

Year	New Clubs	Dropped Clubs	Gain/ Loss Clubs	New Members	Charter Members	Reinstate Members	Transfer Members	Total Member Added	Total Members Dropped	Gain/ Loss Members
2011-2012	0	-2	-2	95	0	4	4	103	-132	-29
2012-2013	0	0	0	88	2	0	2	92	-128	-36
2013-2014	0	0	0	86	0	1	2	89	-110	-21
2014-2015	0	-1	-1	74	0	2	3	79	-118	-39
2015-2016	0	-3	-3	49	1	1	4	55	-153	-98
Average	0	-1	-1	78	1	2	3	84	-128	-45









MBR0065 Page 1 of 1 9/15/2016 10:44:21AM